

NATIONAL SECURITY AGENCY CENTRAL SECURITY SERVICE

COMMERCIAL SOLUTIONS for CLASSIFIED (CSfC)

Key Management Requirements Annex V2.1

Version 2.1 19 May 2022



CHANGE HISTORY

Title	Version	Date	Change Summary
Commercial Solutions for Classified (CSfC) Key Management Requirements Annex	1.0	26 June 2018	 Initial release of the CSfC Key Management Requirements Annex.
CSfC Key Management Requirements Annex	2.0	29 January 2021	 Updated based on stakeholder feedback to KM Annex v1.0. Relocated MACsec pre-shared symmetric Connectivity Association Keys (CAKs) management requirements to CSfC Symmetric Key Management Requirements Annex. Updated wording in Section 1 to improve clarity. Removed the use of whitelists as an alternative to Certificate Revocation Lists (CRLs) or Online Certificate Status Protocol (OCSP) Responders for certificate revocation checking. Updated requirements to align with CNSS Policy (CNSSP) 25 and CNSS Directive (CNSSD) 506. Updated Appendix B: References. Minor administrative changes were made in formatting and punctuation.
CSfC Key Management Requirements Annex	2.1	19 May 2022	 Relocated KM product selection requirements from all Data-In-Transit CSFC Capability Packages (CPs). Relocated and updated KM role-based personnel requirements from all CSfC CPs. Added additional requirements to improve separation of inner and outer Public Key Infrastructures (PKIs). Added Password/Passphrase Strength Parameters appendix from DAR CP. Relocated and updated Enterprise Gray KM requirements from CSfC Enterprise Gray Implementation Requirements Annex. Added additional Certification Authorities deployment options figures. Updated Appendix C: References. Minor administrative changes were made in formatting and punctuation.



TABLE OF CONTENTS

1	Кеу	v Management Requirements	1
	1.1	Certificate Revocation Checking	8
	1.2	Wireless Key and Certificate Management	9
	1.2.3	.1 Mobile Access (MA) CP	9
	1.2.2	.2 Campus Wireless Local Area Network (WLAN) CP	10
2	Rem	note Rekey of Component Certificates	10
3	Кеу	Management General Requirements	11
	3.1	Product Selection Requirements	11
	3.2	PKI General Requirements	11
	3.3	Certificate Issuance Requirements	13
	3.4	Certificate Rekey Requirements	15
	3.5	Certificate Revocation and CDP Requirements	16
	3.6	Wireless Pre-Shared Key (WPSK) Requirements	18
	3.7	Campus WLAN CP Key Management Requirements	19
	3.8	MACsec Key Management Requirement	19
	3.9	Enterprise Gray Key Management Requirements	20
4	Role	e-Based Personnel Requirements	20
A	ppendix	x A. Password/Passphrase Strength Parameters	23
A	ppendix	x B. Acronyms	26
A	ppendix	x C. References	

Table of Figures

Figure 1. Locally-Run Outer CA in Gray and Locally-Run Inner CA in Red	.4
Figure 2. Locally-Run Outer CA in Gray and Red Network Enterprise Inner CA	.5
Figure 3. Locally-Run Outer CA and Locally-Run Inner CA Both Located in the Red Network on Physically Separate Machines	
Figure 4. Gray Network Enterprise Outer PKI and Red Network Enterprise Inner PKI	.6
Figure 5. Single Outer CA in Gray and Multiple Inner CAs for Solutions with Networks Operation at Different Classification Levels	.6
Figure 6. Centrally Managed Sites with Locally-Run CAs Located at Main Site	.7



Figure 7. Independently Managed Sites with Locally-Run CAs at Each Site8
--

List of Tables

Table 1. Certification Authority Deployment Options	.3
Table 2. Product Selection Requirements1	11
Table 3. PKI General Requirements 1	11
Table 4. Certificate Issuance Requirements1	13
Table 5. Certificate Rekey Requirements1	15
Table 6. Certificate Revocation and CDP Requirements 1	16
Table 7. Wireless Pre-Shared Key (WPSK) Requirements 1	18
Table 8. Campus WLAN CP Key Management Requirements1	19
Table 9. MACsec Key Management Requirement1	19
Table 10. Enterprise Gray Annex Key Management Requirements 2	20
Table 11. Role-Based Personnel Requirements 2	21



1 KEY MANAGEMENT REQUIREMENTS

Commercial Solutions for Classified (CSfC) Data-In-Transit (DIT) solutions use asymmetric algorithms, as defined in the Commercial National Security Algorithm (CNSA) Suite, and X.509 certificates for component authentication to establish the Outer and Inner encryption tunnels. Customers protecting long-life¹ classified information should see the *CSfC Symmetric Key Management Requirements Annex* for additional details on how symmetric key cryptography can be leveraged in the Capability Packages (CPs).

Each CSfC DIT encryption component contains a private authentication key and a corresponding public certificate issued by a trusted Certification Authority (CA). It is preferable for the authentication keys (public/private key pair) to be generated on the solution component, where the private keys are never exported out of the component. If the component cannot generate its own key pair, a dedicated offline management workstation is required to generate the key pair for the component. The public keys are sent in certificate requests to a trusted CA that creates and signs authentication certificates containing the public keys. The authentication certificates are then delivered to, and installed on the solution components during provisioning, along with the private keys if they were not generated on the component.

To provide confidentiality services within CSfC DIT solutions, the components use key agreement protocols (such as Elliptic Curve Diffie-Hellman (ECDH)) to generate ephemeral encryption keys. The use of ephemeral encryption keys is not part of key management discussed in this annex.

In CSfC DIT solutions, typically at least two CAs are used to issue certificates and are deployed on separate machines. One CA (known as the Outer CA) issues certificates to Outer Encryption Components and the other CA (known as the Inner CA) is used to issue certificates to Inner Encryption Components. To ensure that the same certificate cannot be used for authenticating both the Outer and Inner tunnels, the Outer CA and Inner CA have different trust chains, respectively. When multiple classified enclaves are used, each enclave will have its own Inner CA, as Inner CAs cannot be shared between multiple classification levels. Additionally, each CSfC solution infrastructure component will have access to revocation status of certificates (e.g., Certificate Revocation List (CRL) or Online Certificate Status Protocol (OSCP)). All certificates issued by the Outer and Inner CAs for the Solution are Non-Person Entity (NPE) certificates, except in the case when a Mobile Access (MA) Transport Layer Security (TLS) EUD requires a user certificate for the Inner TLS tunnel.

The CAs that issue authentication certificates to CSfC solution components operate either as Enterprise CAs (i.e., National Security Systems (NSS) Public Key Infrastructure (PKI), National Security Agency (NSA) Key Management Infrastructure (KMI), Intelligence Community (IC) PKI, Department/Agency-level Non-Person Entity (NPE) Only Locally Trusted (OLT) CAs, or locally-run CAs). Existing Enterprise CAs should be used whenever possible, as the advantages for using these CAs outweigh those associated with locally-run CAs. However, Enterprise CAs that operate on or are accessible via the Black Network are not



¹ Long-life is defined as needing protection for 20 years or longer.

permitted to be used in CSfC solutions. CNSSP 25 is the governing policy and CNSSD 506 is the governing directive for PKI solutions in support of CSfC solutions protecting networks operating at the Secret level (typically the red network of the solution).

Enterprise CAs have established operations, as well as Certificate Policies and Certification Practice Statements (CPSs) that customer organizations can leverage for their CSfC solution. These Enterprise CAs operate at Federal Department and Agency levels (e.g., NSS PKI, KMI, IC PKI), and offer wide-scale interoperability across Department and Agency networks and CSfC solutions (i.e., the certificate policies and their registered policy Object Identifiers (OIDs) are widely accepted across Federal Departments or Agencies). These types of Enterprise solutions, leverage Department/Agency-level trusted CAs that reside under the same Root CA. Enterprise CAs can be used in multiple CSfC solutions throughout Federal Departments or Agencies, thereby providing certificate trust interoperability across those CSfC solutions. A user with a CSfC device provisioned with certificates from an Enterprise CA could use their device in many different CSfC solutions deployed throughout Federal Departments or Agencies. CSfC solutions utilizing Enterprise CAs install the Issuing CA and Root CA certificates into solution components so that a trusted certificate chain is established between the component certificate and the trusted Root CA certificate.

Departments and Agencies can also deploy Non-Person Entity (NPE) Only Locally Trusted (OLT) CAs to support the need to issue certificates to NPEs that will only be trusted within the Department/Agency network. NPE OLT CAs can be operated as standalone systems or can be part of a Department/Agency NPE OLT PKI. All CAs within an NPE OLT PKI must meet the guidelines as stated in CNSSD 506.

CSfC solutions can also deploy and operate their own locally-run CAs for closed operational networks that are independent of any Enterprise CAs. In this configuration, certificate policy and interoperability are constrained to the specific CSfC solution. Furthermore, the CSfC solution owner is required to develop and maintain CPSs that detail the operational procedures for the locally-run CAs. In addition, the customer may need to develop and maintain a higher-level Certificate Policy if one does not already exist.² Table 1 summarizes the differences between Enterprise and locally-run CAs.

² CNSSP 25 is the governing policy for PKI solutions in support of Secret CSfC solutions. For CSfC solutions that are higher than Secret, the CSfC solution owner is required to develop a Certificate Policy that is approved by the local Approving Official (AO).



СА Туре	Certificate Policy/ Certification Practice Statement	Interoperability	Operations
Enterprise CAs	Owned and managed by the Enterprise PKI (e.g., NSS PKI, NSA KMI, IC PKI)	Across Department and Agency networks	Performed by the Enterprise PKI and Departments/Agencies
Department/ Agency-level Non- Person Entity (NPE) Only Locally Trusted (OLT) CAs	Owned and managed at the Department or Agency level	Constrained to a Department or Agency network	Performed by the Department or Agency
Locally-run (Non- Enterprise) CAs	Owned and managed at the CSfC solution level	Constrained to a CSfC solution	Performed by the CSfC solution owner

Table 1. Certification Authority Deployment Options

In all CA configurations identified above, Outer CAs issue and manage authentication certificates for Outer Encryption Components and Gray Management Service Components; Inner CAs issue and manage authentication certificates for Inner Encryption Components and Red Management Service Components. Outer CAs can be included as either part of the Gray Network or Red Network. If the solution supports multiple classified enclaves, the Outer CA is located either in the Gray Management Network or in the Red Network of the highest classified enclave. Inner CAs can only be located in the Red Network.

If CAs are part of a CSfC Multi-Site Connectivity (MSC) Solution, each site has the option of using either locally-run CAs that they manage and control or, where available, enterprise CAs that are not necessarily managed by the Solution Owner. Any Encryption Components at each site using public key certificates need to have the signing certificates and revocation information for the corresponding CAs used by the other sites in the MSC Solution. This high-level design requires cooperation between the various sites in the solution to ensure that all CAs used by each site are trusted at all the other sites. If remote central management is used in an MSC solution, personnel at a single geographic site administer and perform certificate issuing and management for all the sites included in the solution.

For CSfC solutions that deploy central Gray Network management in accordance with the *CSfC Enterprise Gray Implementation Requirements Annex*, the Gray Firewall (used as the Inner VPN Gateway for the management plane) uses a certificate issued by a different CA than the Inner CA for authentication. The Gray Firewall and the Outer Encryption Component can both use certificates issued by the same Outer CA for authentication.

The CAs communicate with management services (e.g., Device Managers (DMs), Registration Authorities (RAs)) deployed in the corresponding network to support enrollment and life-cycle certificate management for CSfC solution components. Outer and Inner CAs in the Red Network are limited to directly communicating with Red Management Services. Outer CAs in the Gray Network are limited to directly communicating with Gray Management Services. When the CA is not located in the same network as the Management Services, an Authorizing Official (AO)-approved method (e.g., CDS) can be



used allowing indirect communication (for example Certificate Enrollment). The Red and Gray Management Services enable the certificate request/response process between a CSfC solution component and a CA.

An out-of-band method is used to issue the initial certificates to the solution components. Subsequent rekeying, however, can take place over the network through the solution prior to the current key's expiration (see Section 2 for additional details regarding over-the-network remote certificate rekey). The key validity period for certificates issued by locally run CAs does not exceed 14 months for EUDs and 24 months for Solution Infrastructure Components, while the key validity period for certificates issued by an Enterprise CA are inherited from the Enterprise CA certificate policy. Updates to CRLs are distributed to Outer and Inner Infrastructure Encryption components within 24 hours of CRL issuance.

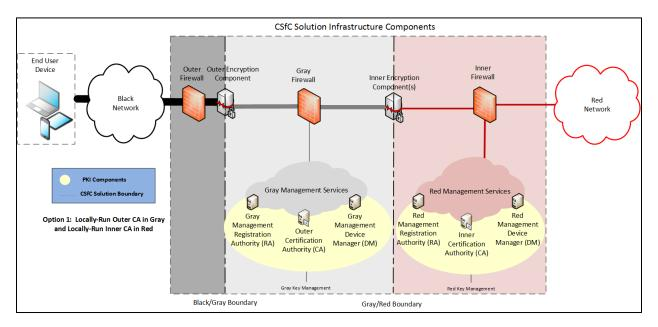


Figure 1. Locally-Run Outer CA in Gray and Locally-Run Inner CA in Red



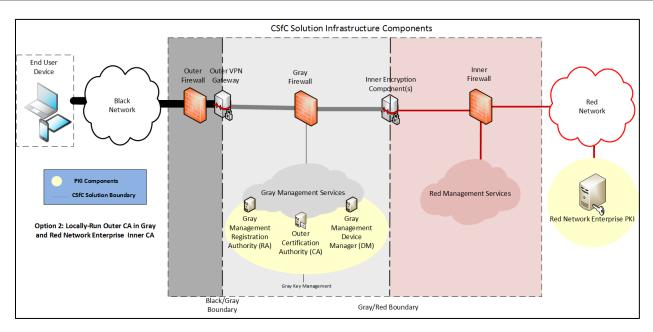


Figure 2. Locally-Run Outer CA in Gray and Red Network Enterprise Inner CA

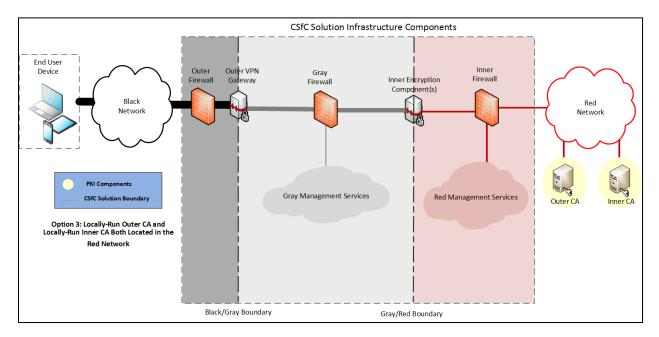


Figure 3. Locally-Run Outer CA and Locally-Run Inner CA Both Located in the Red Network on Physically Separate Machines



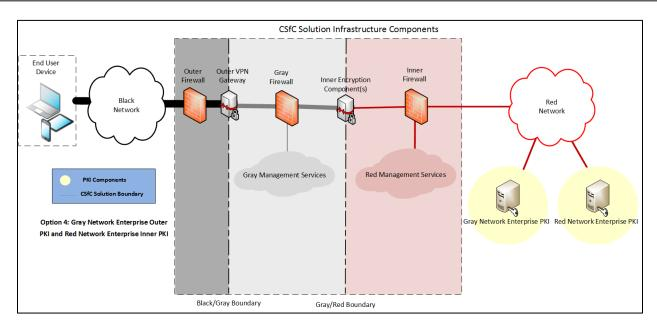


Figure 4. Gray Network Enterprise Outer PKI and Red Network Enterprise Inner PKI

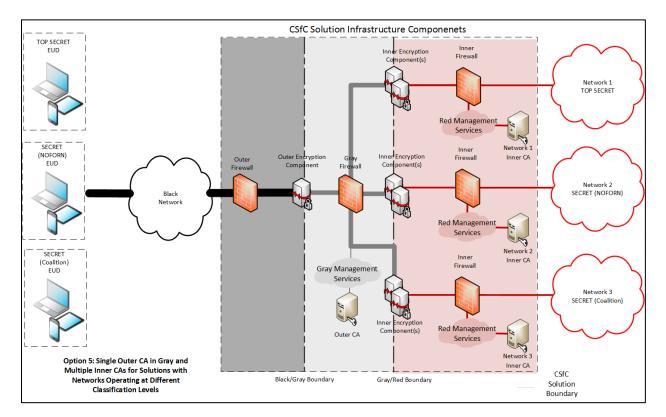


Figure 5. Single Outer CA in Gray and Multiple Inner CAs for Solutions with Networks Operation at Different Classification Levels



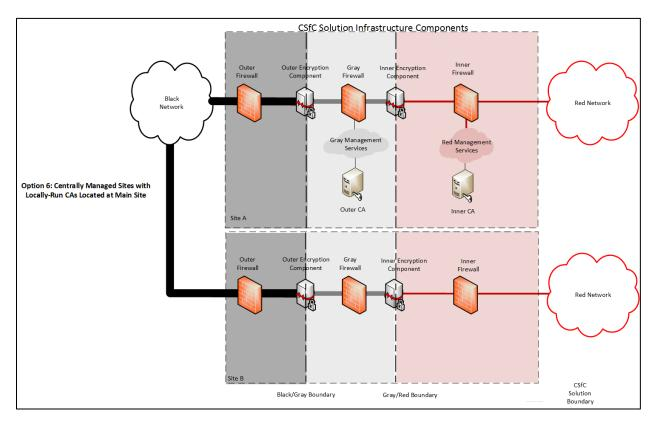
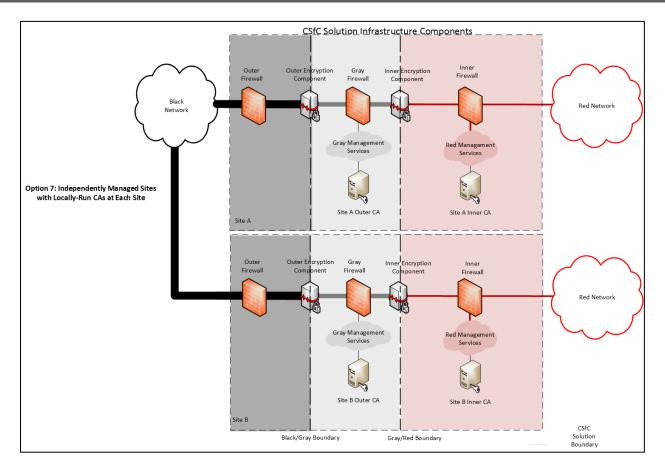


Figure 6. Centrally Managed Sites with Locally-Run CAs Located at Main Site







1.1 CERTIFICATE REVOCATION CHECKING

CRLs are used by CAs to convey the revocation status of certificates issued by those CAs, and those CRLs need to be made available to the CSfC solution components.

A CRL Distribution Point (CDP) is a web server whose sole function is to provide external distribution of, and access to CRLs issued by CAs. CDPs do not serve any other purpose, and in particular, do not host any dynamically generated content. CDPs also do not provide any other services other than the distribution of CRLs. CDPs are optional in a CSfC solution, and they can exist in the Gray and/or Red Networks. An AO approved method is needed to periodically distribute the current CRL from the CA to the CDP server on the same or different networks. Alternatives to CDPs include Online Certificate Status Protocol (OCSP) Responders and locally-stored or cached CRLs.

The Outer Encryption Component in the solution infrastructure accesses an Outer CDP, located in the Gray Network, to obtain CRLs and check revocation status of other Outer Encryption Components, and EUDs when applicable, prior to establishing the Outer encryption tunnel. Furthermore, a CDP operating in the Gray Network can be accessed by Gray Management Services Components to obtain CRLs and check the revocation status of the Outer Encryption Component's certificate prior to establishing a device management tunnel with the Outer Encryption Component.



Additionally, the CSfC CPs allow for an Inner CDP to be located within the Gray Network. Placing an Inner CDP in the Gray Network allows devices to check the certificate status of the Inner Encryption Component prior to establishing a tunnel. To use an Inner CDP in the Gray Network, an AO determines that CRLs generated by the Inner CA are unclassified. These CRLs are moved from the Red Network to the Gray Network using an AO approved method (e.g., CDS).

Inner Encryption Components access an Inner CDP, located in the Red Network, to obtain CRLs and check revocation status of other Inner Encryption Components, and EUDs when applicable, prior to establishing the Inner encryption tunnel. Likewise, a CDP operating in the Red Network can be accessed by Red Management Services Components to obtain CRLs and check the revocation status of the Inner Encryption Component's certificate prior to establishing a device management tunnel with the Inner Encryption Component.

An Outer CDP and an Outer CA can reside on the same or different networks. For example, the Outer CA can operate in the Red Network, while the Outer CDP operates in the Gray Network. If they reside on different networks, an AO approved method (e.g., CDS) is needed to periodically distribute the current CRL from the CA to the CDP.

CRLs are downloaded by CSfC solution components over unencrypted Hypertext Transfer Protocol (HTTP). A CRL's integrity is protected by the digital signature of the issuing CA, and additional integrity protection during CRL download is not required. Placement of CDPs on the Gray Network for the Outer Encryption Component and Red Network for Inner Encryption Components reduces the exposure to external threat actors.

To provide redundancy and ensure that current CRLs are always made available to CSfC solution components, multiple Outer and Inner CDPs can be deployed. The use of multiple CDPs is left to the discretion of the CSfC solution owner. Furthermore, CDPs can host partition or delta CRLs in addition to complete CRLs. In large CSfC solutions, the use of partition or delta CRLs can reduce the amount of network traffic needed to distribute updates to CRLs. A CA's Certificate Policy will define whether the use of partition or delta CRLs is permissible.

OCSP Responders or locally-stored/cached CRLs can be used in lieu of CDP Servers. OCSP Responders located in the Gray Network can provide certificate revocation status information to the Outer Encryption Components or to the Authentication Server. Additionally, OCSP Responders in the Red Network can provide certificate revocation status information to Inner Encryption Components.

1.2 WIRELESS KEY AND CERTIFICATE MANAGEMENT

1.2.1 MOBILE ACCESS (MA) CP

As discussed in the Black Network section of the MA CP, EUDs can operate over any Black Network when used in conjunction with a Government-owned Retransmission Device (RD) or a physically separate Dedicated Outer VPN to establish the Outer IPsec Tunnel. When the RD or Dedicated Outer VPN is



wirelessly connected to an EUD using Wi-Fi, the Wi-Fi network must implement Wi-Fi Protected Access III (WPA3) with Pre-Shared Key (PSK).

For WPA3 with PSKs, a common PSK with at least 256 bits of security needs to be securely generated, distributed, and installed onto both the EUD and the external Dedicated Outer VPN device or RD. Exposure of the PSK in red form needs to be minimized to the greatest extent possible and only exposed to authorized and trusted personnel responsible for managing and installing the PSK onto the EUD and external Dedicated Outer VPN or RD. Updates to the PSK are to be performed periodically based upon the threat environment. The higher the threat environment, the more often the PSK should be updated.

1.2.2 CAMPUS WIRELESS LOCAL AREA NETWORK (WLAN) CP

Since the *Campus Wireless Local Area Network (WLAN) CP* relies on WPA3 Enterprise for the Outer Encryption tunnel, the EUD will require an EAP-TLS certificate. This certificate is issued by the Outer CA. Issuance of the WPA3 Enterprise certificate should be integrated into the overall provisioning process for the EUD described in the EUD Provisioning section of the CPs. For the WLAN CP, revocation status information for EAP-TLS certificates issued to EUDs also needs to be made available in the Gray Network so that the WPA3 Enterprise authentication server can check the revocation status of EUD EAP-TLS certificates (see Section 1.1 for additional details regarding distribution of CRLs).

2 REMOTE REKEY OF COMPONENT CERTIFICATES

If a solution component is capable of generating its own public/private key pairs and can communicate with the Outer or Inner CAs using Enrollment over Secure Transport (EST), as defined in Internet Engineering Task Force (IETF) RFC 7030, the solution component can have its device certificates remotely rekeyed, as opposed to physically returning the solution component to the provisioning environment as described in the provisioning section of the CPs. EST requires a TLS connection to a trusted server, so that the CA can authenticate a solution component prior to issuing new certificates. A solution component would need to establish a separate TLS tunnel to the Outer CA or Inner CA after establishing the Outer and Inner encryption tunnels.

Once authenticated to the Outer CA or Inner CA, the solution component generates a new public/private key pair. The newly generated public key is placed into a new certificate request in accordance with RFC 7030. The certificate request is then submitted to the Outer CA or Inner CA for processing using EST. The CA validates that the certificate requests came from a valid and authenticated solution component, processes the certificate request, and returns a newly signed certificate containing the new public key to the solution component. The solution component then receives and installs the newly rekeyed certificate. All CSfC EST implementations use CNSA TLS 1.2 (at a minimum) certificate-based authentication as stated in RFC 9151.

It should be noted that the exact sequence for certificate rekey will vary based on the solution component's implementation of EST. For example, one certificate rekey with one of the CAs may need to be performed first, followed by the second certificate rekey with the other CA.



3 KEY MANAGEMENT GENERAL REQUIREMENTS

The following requirements apply to all CSfC CPs unless the requirement number identifies a specific CP that the requirement applies to (e.g., WLAN-KM-1 only applies to the WLAN CP).

3.1 PRODUCT SELECTION REQUIREMENTS

Req #	Requirement Description	Threshold / Objective	Alternative
KM-PS-1	The products used for the Inner and Outer CAs must either be chosen from the list of CAs on the CSfC Components List or the CAs must be pre- existing Enterprise CAs of the applicable network (i.e. Red Network Enterprise PKI is used for Inner CA and/or Gray Network Enterprise PKI is used for Outer CA).	T=0	
KM-PS-2	 The Inner and the Outer CAs must follow one of the following guidelines: The CAs come from different manufacturers, where neither manufacturer is a subsidiary of the other. The CAs are different products from the same manufacturer, where NSA has determined that the products meet the CSfC criteria for implementation independence. 	0	None
KM-PS-3	Black Network Enterprise PKI is prohibited from being used as the Outer or Inner tunnel CA.	T=0	

Table 2. Product Selection Requirements

3.2 PKI GENERAL REQUIREMENTS

Table 3. PKI General Requirements

Req #	Requirement Description	Threshold / Objective	Alternative
KM-1	All public keys and certificates must be treated (e.g., classification level) as determined by the AO.	T=O	
KM-2	Outer CAs must provide services through either the Gray or Red Network.	T=O	
KM-3	Inner CAs must provide services through the Red Network.	T=O	
KM-4	Locally-run Inner CAs must be physically separate from locally-run Outer CAs.	T=O	
KM-5	All certificates issued by the Outer and Inner CAs for the Solution must be Non-Person Entity (NPE) certificates, except in the case when a MA TLS EUD requires a user certificate for the Inner TLS tunnel.	T=O	
КМ-6	All certificates issued by the Outer and Inner CAs for the solution must be used for authentication only.	T=O	



Req #	Requirement Description	Threshold / Objective	Alternative
KM-7	Trusted personnel must be used for administrative	Т	KM-15
	access to the CAs.		
KM-8	All certificate profiles for the Outer and Inner CAs	T=O	
	for the solution must comply with IETF RFC 5280		
	and IETF RFC 8603.		
KM-9	All private keys must be classified as determined	T=O	
	by the AO and compliant with CNSSI 4005 (see		
	paragraph 107.e, and section XIII.A.).		
KM-10	The key sizes and algorithms for CA certificates	T=O	
	and authentication certificates issued to Outer		
	Encryption Components, Inner Encryption		
	Components, and Administrative Device		
	Components must be as specified in CNSSP 15.		
KM-11	Outer and Inner CAs must not have access to	T=O	
	private keys used in the Solution Components.		
KM-12	Private keys associated with on-line (i.e., CA is	T=O	
	network-accessible), Outer and Inner CAs must be		
	protected using Hardware Security Modules		
	(HSMs) validated to Federal Information		
	Processing Standards (FIPS) 140-2/3 Level 2 or		
	greater.		
KM-13	Outer and Inner CAs must have and operate in	T=O	
	compliance with a Certificate Policy and		
	Certification Practice Statement that are:		
	Formatted in accordance with IETF RFC		
	3647 and NIST IR 7924.		
	• Approved by the AO.		
	Compliant with CNSSP 25 and the other		
	requirements of this Annex.		
KM-14	CAs must run AO-approved anti-virus software.	T=O	
KM-15	Trusted personnel under two-person integrity (TPI)	0	KM-7
	procedures must be used for administrative access		
	to the CAs.		
KM-16	If multiple Red enclaves exist in the Solution and	T=O	
10	the Outer CA resides in the Red Network, the		
	Outer CA must reside in the Red Network with the		
	highest classification level.		
KM-17	Certificate Management Services for the inner	T=0	
	tunnel must be provided through the Red		
	Network.		
KM-18	Certificate Management Services for the outer	Т=О	
	tunnel must be provided through either the Gray		
	Network or Red Network.		
KM-19	Withdrawn		
KM-15 KM-20	If the Certificate Management Services operate at	Т=О	
NIVI-20	the same security level as a Red Network, a	1-0	
	Controlled Interface must be used to control		
	information flow between the Certificate		
	Management Services and the Red Network.		



Req #	Requirement Description	Threshold / Objective	Alternative
KM-21	If the Certificate Management Services operate at a different security level than a Red Network or Gray Network, a CDS Controlled Interface must be used to control information flow between the Certificate Management Services and the Red Network or Gray Network.	T=0	
КМ-22	Copies of CA's own private keys must only be made using AO-approved procedures to support CA continuity of operations and disaster recovery (i.e., backups of private keys or HSMs).	T=0	
KM-23	When multiple classified enclaves are used, each enclave must have its own separate Inner CA, as Inner CAs cannot be shared between multiple classification levels.	T=0	
KM-24	Inner and Outer CAs must not be signed by the same Root CA.	T=O	
КМ-25	The AO and Information Owner must determine whether long-life ³ classified information exists on the network(s) being accessed and/or is processed/transmitted within the CSfC Solution. If the information is determined to be long-life, then the guidance and requirements in the CSfC Symmetric Key Management Requirements Annex should be followed.	T=0	

3.3 CERTIFICATE ISSUANCE REQUIREMENTS

Table 4. Certificate Issuance Requirements

(Note: requirements KM-CI-1 to KM-CI-24 previously numbered KM-23 to KM-46)

Req #	Requirement Description	Threshold / Objective	Alternative
KM-CI-1	EUDs, Outer Components, Inner Components, and Gray and Red Management Services Components must be initially keyed and loaded with certificates using an out-of-band process within a physical environment certified to protect the highest classification level of the solution network.	T=0	
KM-CI-2	Private keys for EUDs, Outer Components, Inner Components and Gray and Red Management Services Components must never be escrowed.	T=0	
KM-CI-3	Outer and Inner CAs must use Public Key Cryptographic Standard (PKCS) #10 and PKCS#7 to receive certificate signing requests and issue authentication certificates, respectively, to EUDs, Outer Components, Inner Components, and Gray and Red Management Services Components.	T=0	

³ Long-life is defined as needing protection for 20 years or longer.



Req #	Requirement Description	Threshold / Objective	Alternative
KM-CI-4	If devices cannot generate their own key pairs, a dedicated offline management workstation must be used to generate the key pairs and PKCS#12 must be used for installing certificates and their corresponding private keys to devices.	T=O	
KM-CI-5	PKCS#12 files must be securely distributed and use random passwords with a minimum length as defined in Appendix A.	T=0	
KM-CI-6	If devices are capable of generating their own key pairs, Red and Gray Management Services must use PKCS#7 for installing certificates to devices.	Т=О	
KM-CI-7	Withdrawn		
KM-CI-8	Certificate signing requests must be submitted to the CA by an authorized Registration Authority (RA) and in accordance with the CA's Certificate Policy and CPS. The Solution Owner must identify the authorized Registration Authorities.	T=O	
KM-CI-9	Outer and Inner CAs must issue certificates in accordance with their Certificate Policies and CPSs.	T=O	
KM-CI-10	 Certificate Policies and CPSs for non-Enterprise, locally-run CAs must ensure the CAs issue certificates within a defined and limited name space and assert: Unique Distinguished Names (DNs) Appropriate key usages A registered certificate policy OID A registered certificate policy OID is not required if all of the following are true: The certificates are limited to the specific customer's solution. That is, they are not part of an enterprise solution with multiple customers. The certificates only apply to a single security domain (e.g., Secret). There is only one certificate type (e.g., device, not user). There is only one assurance process described in the CP/CPS. There in only one assurance level. 	T=O	
KM-CI-11	If using CDPs, Inner and Outer CAs must assert at least one CRL CDP Uniform Resource Locater (URL) in certificates issued to EUDs, Outer components, Inner Components, and Gray and Red Management Services Components. The CDP URL specifies the location of the CAs' CRL Distribution Point.	T=O	
KM-CI-12	The key validity period for certificates issued by non-Enterprise, locally run CAs to End User Devices must not exceed 14 months.	T=0	



Req #	Requirement Description	Threshold / Objective	Alternative
KM-CI-13	The key validity period for certificates issued by non-Enterprise, locally run CAs to Solution Infrastructure Components must not exceed 24 months.	T=O	
KM-CI-14	Inner CAs must only issue certificates to Inner Components and Red Network Components of the Solution.	T=O	
KM-CI-15	Outer CAs must only issue certificates to Outer Encryption Components and Gray Network Components of Solutions.	T=O	
KM-CI-16	Withdrawn		
KM-CI-17	Certificates issued to Outer VPN Gateways must assert the IP address of the Outer VPN gateway in either the Common Name field of the Distinguished Name, or the Subject Alternative Name certificate extension.	0	None
KM-CI-18	The Inner Encryption Component must only trust the Inner CA used for its network.	T=0	
KM-CI-19	Outer Encryption Components must only trust the Outer CA used within the solution.	T=0	
KM-CI-20	Withdrawn/Replaced by KM-RK-5.		
KM-CI-21	The CSfC solution owner must identify authorized RAs to approve certificate requests.	Т	KM-CI-22
KM-CI-22	RAs must use multi-factor authentication to approve certificate requests.	0	KM-CI-21
KM-CI-23	Requirement replaced by EG-KM-1.		
KM-CI-24	Requirement replaced by KM-23.		

3.4 CERTIFICATE REKEY REQUIREMENTS

Table 5. Certificate Rekey Requirements

(Note: requirements KM-RK-1 to KM-RK-4 previously numbered KM-47 to KM-50)

Req #	Requirement Description	Threshold / Objective	Alternative
KM-RK-1	Certificate rekey should occur prior to a certificate expiring. If rekey occurs after a certificate expires, then the initial certificate issuance process must be used to rekey the certificate.	T=O	
KM-RK-2	Certificate rekey must be performed in accordance with the CA's Certificate Policy and CPS.	T=O	
KM-RK-3	Inner and Outer CAs must receive certificate signing requests and issue rekeyed authentication certificates to Solution Components using PKCS#10 and PKCS#7, respectively, through an out-of-band process.	Т	KM-RK-4 KM-RK-5



Req #	Requirement Description	Threshold / Objective	Alternative
KM-RK-4	Inner and Outer CAs must support over-the- network rekey of authentication certificates to Solution Components using EST (IETF RFC 7030 using CNSA TLS 1.2 (at a minimum) certificate- based authentication as stated in RFC 9151).	0	KM-RK-3 KM-RK-5
KM-RK-5	If over-the-network rekey of certificates to devices occurs over an untrusted network, it must be done using two valid encryption layers to the device in cases where EST in not supported.	0	KM-RK-3 KM-RK-4

3.5 CERTIFICATE REVOCATION AND CDP REQUIREMENTS

Table 6. Certificate Revocation and CDP Requirements

Req #	Requirement Description	Threshold / Objective	Alternative
KM-CR-1	Inner and Outer CAs must revoke a certificate issued to Solution Components when the binding between the subject information and public key within the certificate issued is no longer considered valid.	T=O	
KM-CR-2	Inner and Outer CAs must make certificate revocation information available in the form of CRLs signed by the CAs.	T=0	
KM-CR-3	CRLs must be X.509 v2 CRLs as defined in ITU-T Recommendation X.509.	T=O	
KM-CR-4	CRL profiles must comply with IETF RFC 5280 and IETF RFC 8603.	T=O	
KM-CR-5	Procedures for requesting certificate revocation must comply with the CA's Certificate Policy and Certification Practices Statement.	T=O	
KM-CR-6	 Certificate Policies and CPSs for non-Enterprise, locally run CAs must ensure revocation procedures address the following: Response for a lost, stolen or compromised device Removal of a revoked infrastructure device (e.g., VPN Gateway) from the network Re-establishment of a Solution Component whose certificate was revoked Revocation of certificates due to compromise of a device Revocation of an authentication certificate if simultaneous use of the certificate is detected from different IP Addresses 	T=O	
KM-CR-7	Inner and Outer CAs must make CRLs available to authorized CRL Distribution Points (CDPs), so that the CRLs can be accessed by Solution Components.	Т	KM-CR-13

(Note: requirements KM-CR-1 to KM-CR-31 previously numbered KM-51 to KM-81)



Req #	Requirement Description	Threshold / Objective	Alternative
KM-CR-8	Enterprise CAs must create and publish CRLs in accordance with the Enterprise CAs' Certificate Policies and CPSs.	T=O	
KM-CR-9	Non-enterprise, locally-run CAs must publish new CRLs at least once every 31 days.	T=O	
KM-CR-10	Non-enterprise, locally-run CAs must publish a new CRL within one hour of a certificate being revoked.	T=O	
KM-CR-11	Solution Infrastructure Components must have access to new certificate revocation information within 24 hours of the CA publishing a new CRL.	T=0	
KM-CR-12	Non-enterprise, locally run CAs must ensure that new CRLs are published at least 7 days prior to the next update date of the current CRLs.	T=0	
KM-CR-13	The Solution must provide certificate revocation status information via an Online Certificate Status Protocol (OCSP) Server on the Red and Gray Networks that is compliant with IETF RFC 6960.	0	KM-CR-7
KM-CR-14	Certificate revocation status messages delivered by an OCSP server must be digitally signed and compliant with IETF RFC 6960.	T=O	
KM-CR-15	Withdrawn		
KM-CR-16	If OCSP Responders are used, Inner CAs must assert the Authority Information Access certificate extension and include the list of URLs identifying the Inner OCSP Responders from which Inner VPN Gateways can request and receive OCSP revocation status responses.	Τ=Ο	
KM-CR-17	If OCSP Responders are used, Outer CAs must assert the Authority Information Access certificate extension and include the list of URLs identifying the Outer OCSP Responders from which Outer VPN Gateways can request and receive OCSP revocation status responses.	T=0	
KM-CR-18	CRLs hosted by CDPs must be compliant with IETF RFC 5280 and RFC 8603.	T=O	
KM-CR-19	CRLs hosted on Inner CDPs must be signed by the associated Inner CA.	T=O	
KM-CR-20	CRLs hosted on Outer CDPs must be signed by the associated Outer CA.	T=O	
KM-CR-21	CDPs and OCSP Responders must only issue CRLs and OCSP responses, respectively, to relying parties over port 80 (HTTP).	T=O	
KM-CR-22	CRLs must be transferred via an AO approved method from Inner CAs to associated Inner CDP servers and/or Inner OCSP Responders.	T=0	
KM-CR-23	CRLs must be transferred via an AO approved method from Outer CAs to associated Outer CDP servers and/or Outer OCSP Responders.	T=0	



Req #	Requirement Description	Threshold / Objective	Alternative
KM-CR-24	Newly issued CRLs must be transferred to CDP servers and/or OCSP Responders at least 4 days prior to the next update date of the current CRLs.	T=O	
KM-CR-25	Solution Encryption Components must attempt to download the latest CRL from a CDP or an OCSP response from an OCSP Responder at least once every 24 hours.	T=O	
KM-CR-26	Withdrawn		
KM-CR-27	CDPs and OCSP Responders must only accept management traffic over TLS 1.2 (or later version) or Secure Shell (SSH)v2.	T=0	
KM-CR-28	CDPs and OCSP Responders must only accept connections from authorized Solution Components or Administration Workstation addresses or address ranges.	T=O	
KM-CR-29	If an integrity check of a CRL or OCSP response received from a CDP or OCSP response fails, then Solution Components must use the current cached CRL or OCSP response.	T=0	
KM-CR-30	If a CDP is offline or contains an invalid CRL, then Inner and Outer Solution Component CRLs must be manually updated prior to the expiration of the current cached CRLs.	T=O	
KM-CR-31	CDPs and OCSP Responders must not provide any other services other than the distribution of CRLs.	T=0	

3.6 WIRELESS PRE-SHARED KEY (WPSK) REQUIREMENTS

The following requirements apply to the MA CP using a Retransmission Device and/or Dedicated Outer VPN with wireless connectivity.

Req #	Requirement Description	Threshold / Objective	Alternative
MA-KM-1	WPSKs used must be 256 bits.	T=O	
MA-KM-2	WPSKs must be generated by NSA-approved solutions.	T=O	
MA-KM-3	WPSKs must be distributed to, and installed on CSfC devices in a manner that minimizes the exposure of the red WPSK to the greatest extent possible.	T=0	
МА-КМ-4	WPSKs must be periodically updated based on the threat environment. The higher the threat environment, the more often the PSKs are to be updated. At a minimum, WPSKs must be updated once per year.	T=O	

 Table 7. Wireless Pre-Shared Key (WPSK) Requirements



Req #	Requirement Description	Threshold / Objective	Alternative
МА-КМ-5	A WPSK must be updated on all CSfC devices that use the WPSK as soon as practically possible if the WPSK is considered or suspected to be compromised.	T=O	
MA-KM-6	If a WPSK is considered or suspected to be compromised, the solution components must not accept traffic from devices using that WPSK until a new WPSK is provisioned.	T=0	

3.7 CAMPUS WLAN CP KEY MANAGEMENT REQUIREMENTS

The following requirements apply to the WLAN CP.

Table 8. Campus WLAN CP Key Management Requirements

Req #	Requirement Description	Threshold / Objective	Alternative
WLAN-KM-1	The Outer CA must issue certificates to the WLAN Authentication Server that contains the TLS Web Server Authentication OID (1.3.6.1.5.5.7.3.1) in the ExtendedKeyUsage certificate extension.	T=O	
WLAN-KM-2	The Outer CA must issue certificates to the WLAN Client that contains the TLS Web Client Authentication (OID 1.3.6.1.5.5.7.3.2) ExtendedKeyUsage certificate extension.	T=O	

3.8 MACSEC KEY MANAGEMENT REQUIREMENT

The following requirement applies to the MSC CP when the MACsec protocol is used with pre-shared Connectivity Association Keys (CAKs).

Req #	Requirement Description	Threshold / Objective	Alternative
MSC-KM-1	If the MACsec protocol is used with pre-shared	T=O	
	Connectivity Association Keys (CAKs), all threshold		
	requirements in the CSfC Symmetric Key		
	Management Requirements Annex must be met.		

Table 9. MACsec Key Management Requirement



3.9 ENTERPRISE GRAY KEY MANAGEMENT REQUIREMENTS

Req #	Requirement Description	Threshold / Objective	Alternative
EG-KM-1	For CSfC solutions that deploy central	T=O	
	management in accordance with the CSfC		
	Enterprise Gray Implementation Requirements		
	Annex, the Gray Firewall (used as the Inner VPN		
	Gateway for the management plane) must use a		
	certificate issued by a different CA than the Inner		
	CA for authentication.		
EG-KM-2	For CSfC solutions that deploy central	Т	EG-KM-3
	management in accordance with the CSfC		EG-KM-4
	Enterprise Gray Implementation Requirements		
	Annex, the Gray Firewall (used as the Inner VPN		
	Gateway for the management plane) and the		
	Outer Encryption Component must use certificates		
	issued by the same Outer CA for authentication.		
EG-KM-3	For CSfC solutions that deploy central	0	EG-KM-2
	management in accordance with the CSfC		EG-KM-4
	Enterprise Gray Implementation Requirements		
	Annex, the Gray Firewall (used as the Inner VPN		
	Gateway for the management plane) must use a		
	certificate issued by a different CA than the Outer		
	Encryption Component for authentication.		
EG-KM-4	For CSfC solutions that deploy central	0	EG-KM-2
	management in accordance with the CSfC		EG-KM-3
	Enterprise Gray Implementation Requirements		
	Annex, the Gray Firewall (used as the Inner VPN		
	Gateway for the management plane) OR the Outer		
	Encryption Component must use a 256-bit PSK for		
	authentication. See the CSfC Symmetric Key		
	Management Requirements Annex for additional		
	requirements related to the use of PSKs.		

Table 10. Enterprise Gray Annex Key Management Requirements

4 ROLE-BASED PERSONNEL REQUIREMENTS

Registration Authority (RA) – The RA is an entity authorized by the CA to collect, verify, and submit information that is to be entered into public key certificates. The term RA refers to hardware, software, and individuals that collectively perform this function. The RA role can be combined with the CAA role. RA duties include, but are not limited to the following:

- 1) Verify the accuracy of information included in certificate requests.
- 2) Approve and execute the issuance of certificates.
- 3) Request, approve, and execute the revocation of certificates.



Certification Authority Administrator (CAA) – The CAA must maintain, monitor, and control all security functions for the CA products. The CAA role can be combined with the RA role. CAA duties include, but are not limited to:

- 1) Install, configure, and maintain the CA.
- 2) Configure certificate profiles or templates and audit parameters.
- 3) Maintain CA operating system and application accounts.
- 4) Routine operation of the CA equipment such as system backup and recovery.
- 5) Authorize RAs and approve certificates issued to RAs.
- 6) Control and manage CA cryptographic modules (e.g., HSMs).
- 7) Maintain and update the CRL.
- 8) Provision and maintain certificates in accordance with this Annex for implementations that use them.

Auditor – The Auditor is responsible to review the events recorded in the audit logs to ensure that no action or event represents a compromise to the security of the CAs and CSfC solution. Auditor duties include, but are not limited to, the following:

- 1) Review, manage, control, and maintain security audit log data.
- 2) Document and report security-related incidents to the appropriate authorities.

Req #	Requirement Description	Threshold / Objective	Alternative
KM-RB-1	CAAs, RAs, and Auditors must be cleared to the	T=O	
	highest level of data protected by the CSfC		
	solution. When an Enterprise CA is used in the		
	solution, the CAA, RA, and Auditor already in place		
	may also support this CSfC solution and use their		
	current practices, provided they meet this		
	requirement.		
KM-RB-2	The Auditor role must not be combined with any	T=O	
	other trusted roles.		
KM-RB-3	All personnel holding trusted roles must meet local	T=O	
	Information Assurance (IA) training requirements.		
KM-RB-4	The CAA(s)/RA(s) for the Inner Tunnel CA must be	T=O	
	different individuals from the CAA(s)/RA(s) for the		
	Outer Tunnel CA.		
KM-RB-5	Upon notification of a lost or stolen device, the RA	T=O	
	must revoke that device's certificates.		

Table 11. Role-Based Personnel Requirements



Req #	Requirement Description	Threshold / Objective	Alternative
KM-RB-6	Auditing of the Outer and Inner Tunnel CA operations must be performed by individuals who were not involved in the development of the Certificate Policy and Certification Practice Statement (CPS), or integration of the CSfC solution.	T=0	
KM-RB-7	Mandatory Access Control policy must specify roles for CAAs, RAs, and Auditors using role-based access controls.	0	None
KM-RB-8	Separate RA workstations must be used for the Inner and Outer CAs.	0	None



APPENDIX A. PASSWORD/PASSPHRASE STRENGTH PARAMETERS

This appendix provides password and passphrase parameters for use in CSfC solutions to address attacks directly based on the strength of the password or passphrase. The information below, describes the factors that provide strength to passwords and passphrases, and sets a minimum standard for use.

Strength

Entropy is used as a measure of strength for passwords and passphrases. According to NIST SP 800-63-2, *Electronic Authentication Guideline*, entropy is a measure of the amount of uncertainty that an attacker faces to determine the value of the secret. Entropy is usually stated in bits; for example, an unpredictable password with 10 bits of entropy would have 2¹⁰ or 1,024 possible combinations. The greater the number of possible combinations, the greater the amount of time on average it will take an attacker to find the correct password or passphrase.

Random vs. User Generated

Passwords and passphrases are required to be randomly generated. A randomly generated value has the benefit that it will provide an objective amount of entropy, but can be difficult for a user to remember. A user generated value may be easier to remember, but may be predictable, therefore, lowering the entropy calculation reducing the strength of the password or passphrase. If random generation is not a workable solution for the mission use case, then a deviation is required. There are many suggested methods for the user generation of passwords; more information on these can be found in NIST SP 800-118, *Guide to Enterprise Password Management*. These methods attempt to reduce the predictability while maintaining length and memorability, but because they are user chosen, they are all still at risk of being predicable. If the password or passphrase is predicable, an attacker could try a much shorter list of common or personal values, reducing the average time to find the correct password or passphrase. The most effective way to ensure the password or passphrase has an appropriate amount of entropy is by applying random generation. The remainder of this appendix addresses random generation.

Randomly Generated Passwords

The strength of a password is determined by the character set and the length. The character set describes the group of unique characters that may be chosen to create the password, such as numbers, lower case letters, upper case letters, special characters, etc. The length simply describes the number of characters chosen.

Randomly Generated Passphrases

The strength of a passphrase is determined by the number of words in the passphrase and the number of words in the word list, the pool of unique words that can be chosen for the passphrase. The word list can be adjusted by the properties of the words it includes, such as minimum word length, maximum word length, and complexity (includes factors such as the difficulty of the word, capitalization, character substitutions, etc.) per word. Each property has a tradeoff between strength and usability. A minimum word length of four is recommended to maintain the effectiveness of the passphrase. This is based on entropy per word from a word list ranging from 10,000 to 450,000, and entropy per character from a



character set of 26. This ensures the entropy per set of characters of a given word is greater than the entropy provided from selecting a word from the word list.

Multi-Factor Authentication

If a password/passphrase is being used as part of a multi-factor authentication solution and another factor is being used as a primary factor for that component, then the password or passphrase does not need to comply with these rules. It is still recommended to comply with these rules. If the other factor is not a primary factor and used as secondary, these rules still apply.

Assumptions

When using a password/passphrase with the DAR CP, the product the password/passphrase is entered into is assumed to meet one of the DAR protection profiles. All password and passphrase conditioning assumes salting is performed, making pre-computed attacks infeasible. A salt is a random value that is used in a cryptographic process to ensure that the results of the computations for one instance cannot be reused by an attacker. The product is assumed to be kept up to date and the protection mechanisms used in calculations cannot be bypassed.

Minimum Strength Calculations

CSfC provides a tool for random generation, which is available on GitHub at

https://github.com/nsacyber/RandPassGenerator. This tool must be used to generate random passwords and passphrases. When using this tool to generate passwords and passphrases, it should be run on a network capable of protecting the classification of the data that is being protected. The tool should be sent to the appropriate classified network through an AO approved controlled interface for further use. During registration instructions on how to download, verify, and use the tool will be provided. Alternatively, contact the CSfC PMO at <u>csfc register@nsa.gov</u> for further instructions. The provided tool is set to a default strength of 160 bits, this may be set lower, but must not be set below 112 bits. If using custom word lists or character sets and not using the provided tool, Table 14 and Table 15 show the required minimum length of a password and passphrase given a set of characters or words. The provided tool is capable of utilizing custom word lists. The user must define the size of the character set (or word list) size in the Character Set Size (or Word List Size) column and the corresponding value in the Minimum Password Length (or Minimum Passphrase Length) column for that row reflects the minimum password (or passphrase) length that must be used.

Randomly Generated Passwords		
Character Set Size	Minimum Password Length	
75	16	
58	17	
47	18	
38	19	
32	20	
27	21	

Table 14: Randomly Generated Minimum Password Length



Randomly Generated Passwords			
Character Set Size	Minimum Password Length		
23	22		
21	23		
18	24		
16	25		
15	26		
13	27		
12	28		
11	29		
10	30		

Table 15: Randomly Generated Minimum Passphrase Length

Randomly Generated Passphrases		
	Minimum Passphrase	
Word List Size	Length	
1000000	5	
100000	6	
20000	7	
6000	8	
2200	9	
1000	10	



APPENDIX B. ACRONYMS

Acronym	Meaning
AO	Authorizing Official
CA	Certification Authority
САК	Connectivity Association Key
CDP	CRL Distribution Point
CDS	Cross Domain Solution
CEK	CAK Encryption Key
CKN	Connectivity Association Key Name
CNSA	Commercial National Security Algorithm
CNSS	Committee on National Security Systems
CNSSI	Committee on National Security Systems Instruction
CNSSP	Committee on National Security Systems Policy
СР	Capability Package
CPS	Certification Practice Statement
CRL	Certificate Revocation List
CSfC	Commercial Solutions for Classified
DAR	Data-At-Rest
DIT	Data-In-Transit
DM	Device Management
DN	Domain Name
ECDH	Elliptic Curve Diffie-Hellman
EAP	Extensible Authentication Protocol
EST	Enrollment Over Secure Transport
EUD	End User Device
FIPS	Federal Information Processing Standards
HSM	Hardware Security Module
HTTP	Hypertext Transfer Protocol
IETF	Internet Engineering Task Force
IPsec	Internet Protocol Security
KGS	Key Generation Solution
KM	Key Management
KMI	Key Management Infrastructure
MA	Mobile Access
MACsec	Media Access Control Security
NPE	Non-Person Entity
NSA	National Security Agency
NSS	National Security Systems
0	Objective
OCSP	Online Certificate Status Protocol
OID	Object Identifier
OS	Operating System
PKCS	Public Key Cryptographic Standard
РКІ	Public Key Infrastructure
PSK	Pre-shared Key
RA	Registration Authority
RFC	Request for Comment
SSH	Secure Shell



Acronym	Meaning
SSHv2	Secure Shell Version 2
Т	Threshold
TLS	Transport Layer Security
URL	Uniform Resource Locator
VPN	Virtual Private Network
WLAN	Wireless Local Area Network
WPA3	Wi-Fi Protected Access III



APPENDIX C. REFERENCES

Document	Title	Date
CNSSD 505	CNSS Directive (CNSSD) Number 505, Supply Chain Risk Management (SCRM)	March 2012
CNSSD 506	CNSS Directive (CNSSD) 506, National Directive to Implement Public Key Infrastructure on Secret Networks	January 2019
CNSSI 1300	CNSSI 1300, National Security Systems Public Key Infrastructure X.509 Certificate Policy	December 2014
CNSSI 4009	CNSSI 4009, Committee for National Security Systems (CNSS) Glossary	April 2015
CNSSP 7	CNSS Policy (CNSSP) Number 7, National Policy on the Use of Commercial Solutions to Protect National Security Systems	December 2015
CNSSP 11	CNSS Policy (CNSSP) Number 11, National Policy Governing the Acquisition of Information Assurance (IA) and IA-Enabled Information Technology Products	June 2013
CNSSP 15	CNSS Policy (CNSSP) Number 15, National Policy on the Use of Public Standards for Secure Information Sharing	October 2016
CNSSP 25	CNSS Policy (CNSSP) Number 25, National Policy for Public Key Infrastructure in National Security Systems (NSS)	December 2017
CSfC Campus WLAN CP	Commercial Solutions for Classified (CSfC): Campus Wireless Local Area Network (WLAN) Capability Package (CP), v3.0	May 2022
CSfC EG Annex	Commercial Solutions for Classified (CSfC): Enterprise Gray Implementation Requirements Annex, v1.1	May 2022
CSfC MA CP	Commercial Solutions for Classified (CSfC): Mobile Access Capability Package (CP), v2.5	August 2021
CSfC MSC CP	Commercial Solutions for Classified (CSfC): Multi-Site Connectivity (MSC) Capability Package (CP), v1.1	June 2018
CSFC SKM Annex	Commercial Solutions for Classified (CSfC): Symmetric Key Management Requirements Annex, v2.1	May 2022
FIPS 140	Federal Information Processing Standard 140, Security Requirements For Cryptographic Modules National Institute for Standards and Technology FIPS Publication	March 2019
FIPS 180	Federal Information Processing Standard 180-4, Secure Hash Standard (SHS)	August 2015
FIPS 186	Federal Information Processing Standard 186-4, Digital Signature Standard (DSS)	July 2013
FIPS 197	Federal Information Processing Standard 197, Advanced Encryption Standard (AES)	November 2001
IR 7924	NIST Interagency Report (IR) 7924, Reference Certificate Policy, Second Draft. H. Booth and A. Regenscheid.	May 2014



Document	Title	Date
РР СА	Protection Profile for Certification Authorities. http://www.niap- ccevs.org/pp	December 2017
RFC 3647	IETF RFC 3647 Internet X.509 Public Key Infrastructure Certificate Policy and Certification Practices Framework Internet Engineering Task Force. S. Chokhani, et. al.	November 2003
RFC 4308	IETF RFC 4308 Cryptographic Suites for IPsec. P. Hoffman.	December 2005
RFC 4754	IETF RFC 4754 IKE and IKEv2 Authentication Using the Elliptic Curve Digital Signature Algorithm (ECDSA). D. Fu and J. Solinas.	January 2007
RFC 5216	<i>IETF RFC 5216 The EAP-TLS Authentication Protocol.</i> D. Simon, B.Aboba, and R. Hurst.	March 2008
RFC 5246	<i>IETF RFC 5246 The Transport Layer Security (TLS) Protocol Version 1.2.</i> T. Dierks and E. Rescorla.	August 2008
RFC 5280	IETF RFC 5280 Internet X.509 Public Key Infrastructure Certificate and Certificate Revocation List (CRL) Profile. D. Cooper, et. al.	May 2008
RFC 6818	IETF RFC 6818 Updates to the Internet X.509 Public Key Infrastructure Certificate and Certificate Revocation List (CRL) Profile. P. Yee	January 2013
RFC 6960	IETF RFC 6960 X.509 Internet Public Key Infrastructure Online Certificate Status Protocol – OCSP, S. Santesson, et. al.	June 2013
RFC 7030	IETF RFC 7030 Enrollment over Secure Transport. M. Pritikin, P. Yee, and D. Harkins.	October 2013
RFC 7296	IETF RFC 7296 Internet Key Exchange Protocol Version 2 (IKEv2). C. Kaufman, et. al.	October 2014
RFC 8247	IETF RFC 8247 Algorithm Implementation Requirements and Usage Guidance for the Internet Key Exchange Protocol Version 2 (IKEv2). Y. Nir, et. al.	September 2017
RFC 8295	IETF RFC 8295 EST (Enrollment over Secure Transport) Extensions S. Turner.	January 2018
RFC 8422	IETF RFC 8422 Elliptic Curve Cryptography (ECC) Cipher Suites for Transport Layer Security (TLS) Versions 1.2 and Earlier. Y. Nir, et. al.	August 2018
RFC 8446	IETF RFC 8446 The Transport Layer Security (TLS) Protocol Version 1.3. E. Rescorla.	August 2018
RFC 8603	IETF RFC 8603 Commercial National Security Algorithm (CNSA) Suite Certificate and Certificate Revocation List (CRL) Profile. M. Jenkins, and L. Zieglar.	May 2019
RFC 9151	IETF RFC 9151 Commercial National Security Algorithm (CNSA) Profile for TLS and DTLS 1.2 and 1.3. D. Cooley.	April 2022
RFC 9152	IETF RFC 9152 The SODP (Secure Object Delivery Protocol) Server Interfaces: NSA's Profile for Delivery of Certificates, CRLs, and Symmetric Keys to Clients. S. Turner, M. Jenkins.	April 2022



Document	Title	Date
SP 800-53	NIST Special Publication 800-53 Rev. 4, Security and Privacy Controls for Federal Information Systems and Organizations. Joint Task Force Transformation Initiative.	April 2013
SP 800-56A	NIST Special Publication 800-56A Rev. 3, Recommendation for Pair-Wise Key Establishment Schemes Using Discrete Logarithm Cryptography. E. Barker, et. al.	April 2018
SP 800-56B	NIST Special Publication 800-56B Rev. 2, Recommendation for Pair-Wise Key Establishment Schemes Using Integer Factorization Cryptography. E. Barker, et. al.	March 2019
SP 800-56C	NIST Special Publication 800-56C Rev. 2, Recommendation for Key Derivation through Extraction-then-Expansion. E. Barker, et. al.	August 2020
SP 800-57-1	NIST Special Publication 800-57 Part 1 Rev. 5, Recommendation for Key Management - General. E. Barker.	May 2020
SP 800-57-2	NIST Special Publication 800-57 Part 2 Rev. 1, Recommendation for Key Management – Best Practices for Key Management Organizations. E. Barker, et. al.	May 2019
SP 800-57-3	NIST Special Publication 800-57 Part 3 Rev. 1, Recommendation for Key Management – Application-Specific Key Management Guidance. E. Barker, et. al.	Jan 2015
SP 800-77	NIST Special Publication 800-77 Rev. 1, Guide to IPsec VPNs. E. Barker, et. al.	June 2020
SP 800-131A	NIST Special Publication 800-131A, Recommendation for Transitioning of Cryptographic Algorithms and Key Lengths. E. Barker.	March 2019

